

NEW PRODUCTS BLOCK

Update your store's latest products automatically and display new products block on various positions.

A product of ETS-Soft

CONTENTS

I.	INTRODUCTION	3
II.	INSTALLATION	3
III.	CONFIGURATION	3
IV.	THANK YOU	9

I. INTRODUCTION

Free PrestaShop new products block module - Update your store's newest products automatically. Display a block on various positions to show customers your latest products.

*"New products block" is compatible with PrestaShop 1.7.x

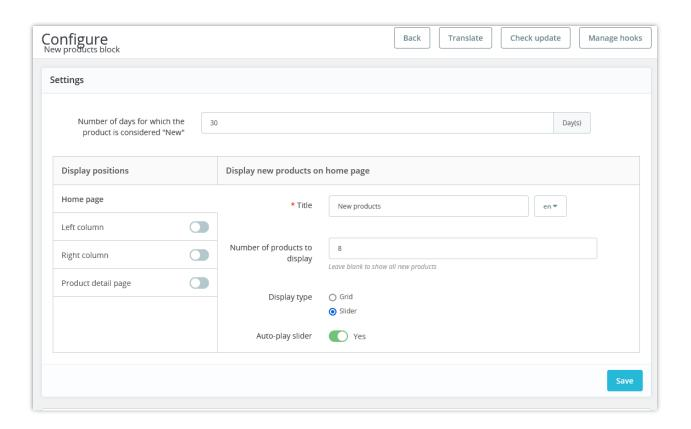
II. INSTALLATION

- Navigate to "Modules / Modules Manager" > click on "Upload a module/Select file".
- Select the module file "ets_newproducts.zip" from your computer then click on "Open" to install.
- Click on "**Configure**" button of the module you just installed to open the module's configuration page.

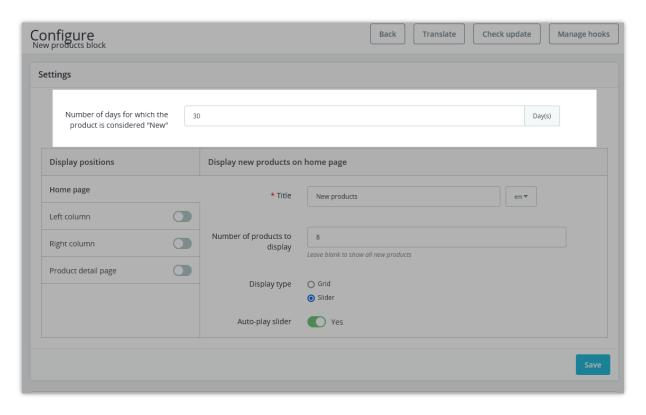
III. CONFIGURATION

From your installed module list (located at "Modules/Module Manager"), find "New products block" then click on the "Configure" button to open its configuration page.

You will see the options below which are used to manage the display of the new products block on the front office:

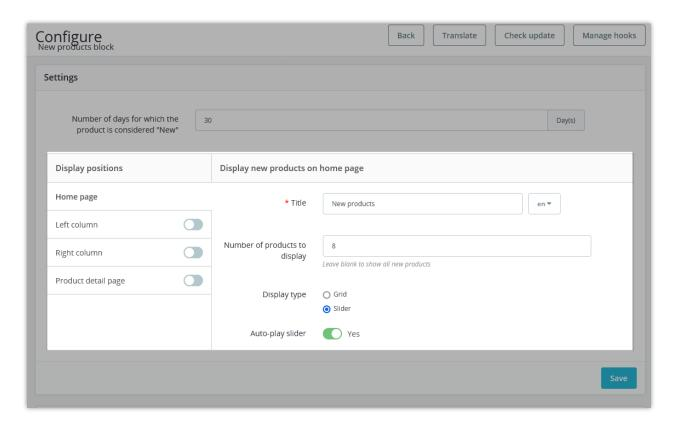


• The module will update your store's newest products automatically and display in the front office. You can set the number of days that a product is considered "**New**"



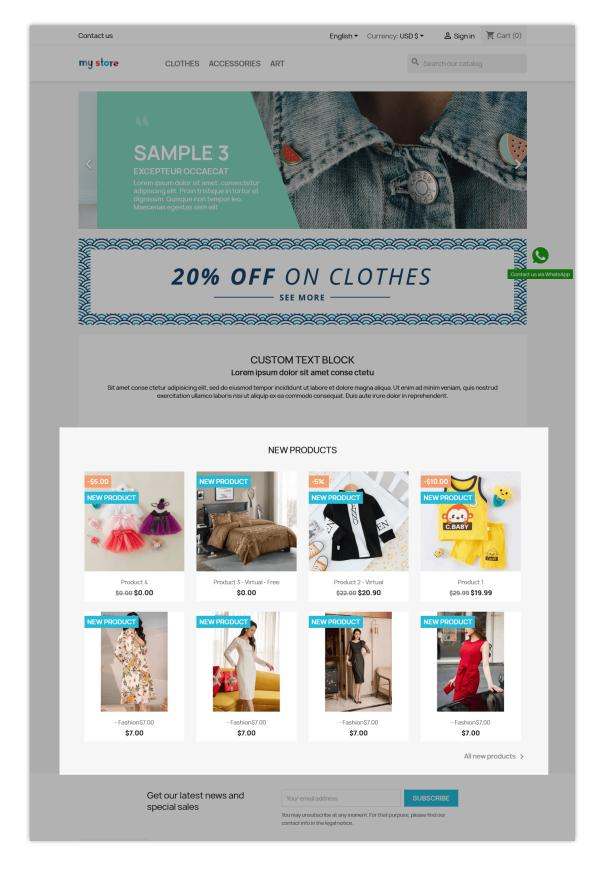
• **Display positions**: the module supports various display positions for you to choose from: *Home page, Left column, Right column, Product detail page*

In each position, you can *customize the title of the product block, set the number of products to display,* and *choose a display type (Grid or Slider)* for it.

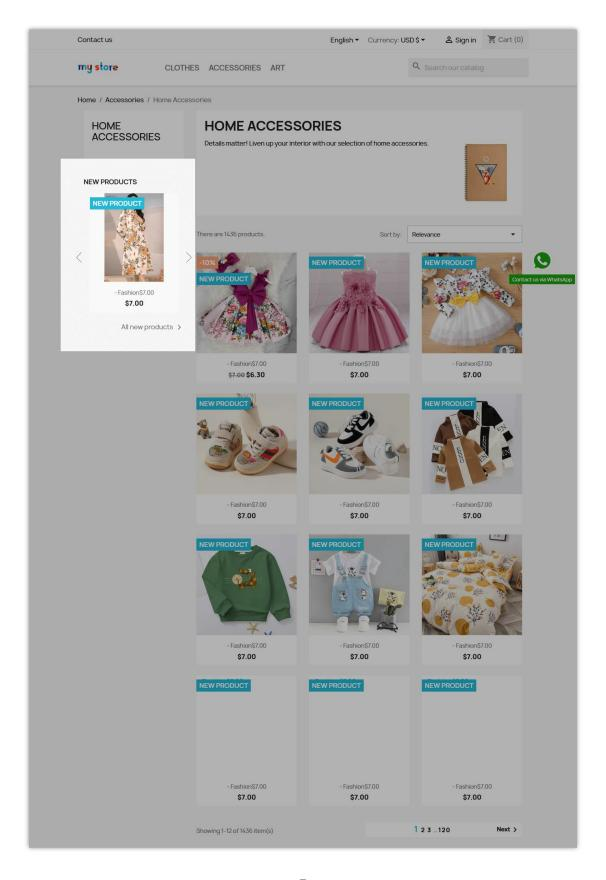


Now, have a look at how is the popular product block displayed on the front office!

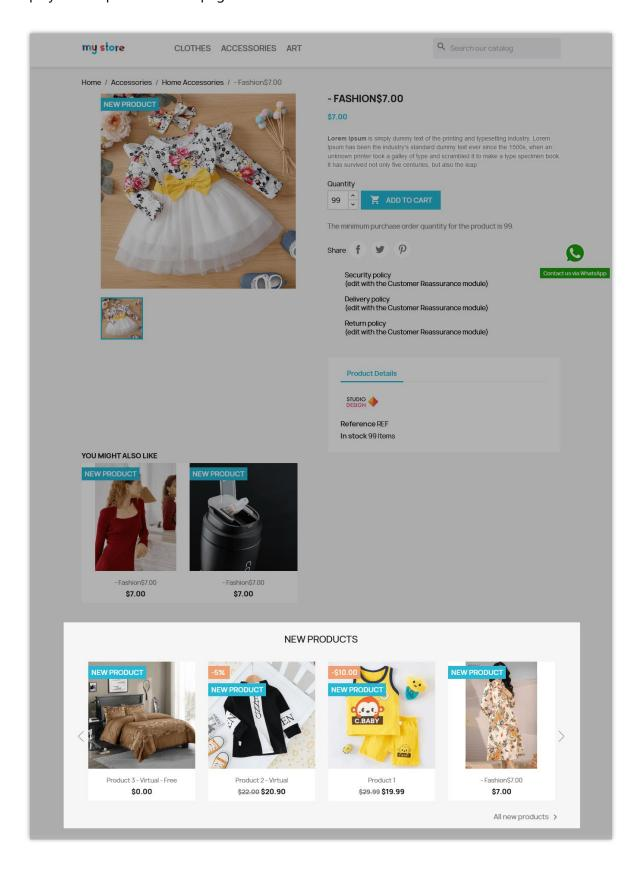
• Display on the Homepage:



Display on the left/right column:



Display on the product detail page:



IV. THANK YOU

Thank you again for downloading our product and going through this documentation. We hope this document is helpful and efficient in the installation and usage of **New products block** module. If you do have any questions for which the answer is not available in this document, please feel free to contact us.