

ADD TO CART FROM LIST

Enable customers to quickly add a product to cart without a need to go to product page

A product of ETS-Soft

CONTENTS

I.	INTRODUCTION	3
II.	INSTALLATION	3
III.	CONFIGURATION	3
IV.	THANK YOU	7

I. INTRODUCTION

"Add To Cart From List" is a free PrestaShop module that allows you to display "Add to Cart" button in the product list and enable customers to quickly add a product to their shopping cart without the need to go to the product detail page.

*"Add To Cart From List" is compatible with PrestaShop 1.7.x

II. INSTALLATION

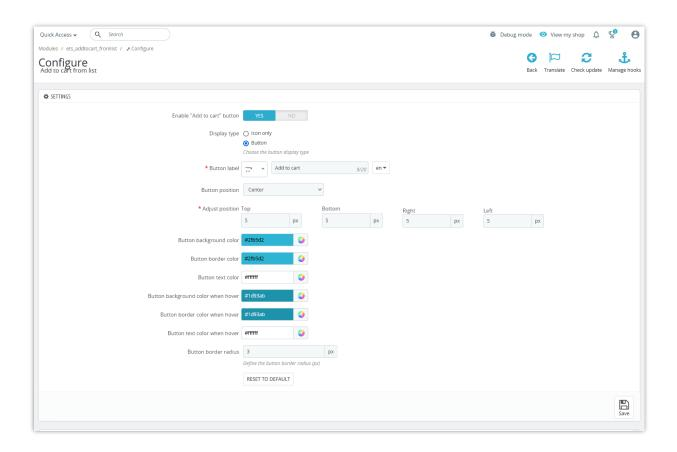
- Navigate to "Modules / Modules Manager" > click on "Upload a module / Select file".
- Select the module file "ets_addtocart_fromlist.zip" from your computer then click on
 "Open" to install.
- Click on "Configure" button of the module you just installed to open the module's configuration page.

III. CONFIGURATION

From your installed module list (located at "Modules/Module Manager"), find "Add To Cart

From List" then click on the "Configure" button to open its configuration page.

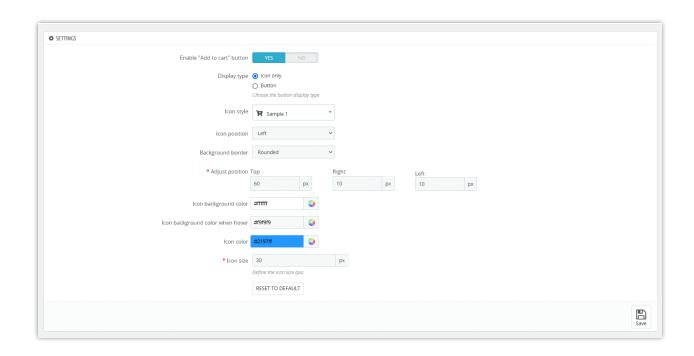
You will see the options below which are used to manage the display of "Add to Cart" button:

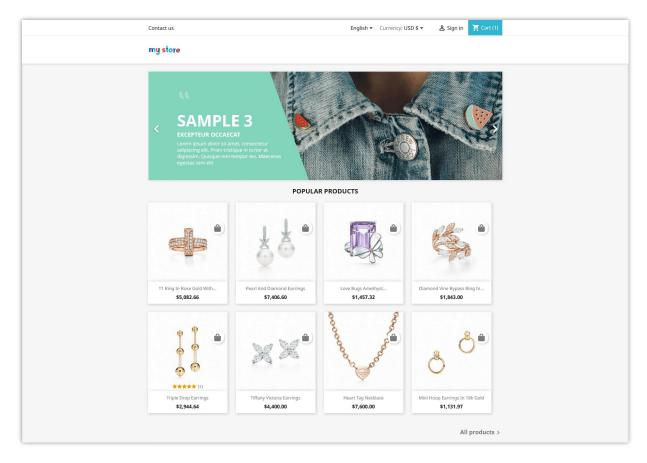


Enable "Add to cart" button: display or hide "Add to Cart" button on the front office.

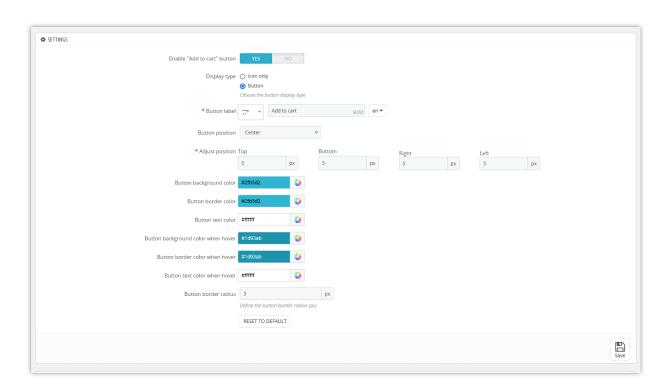
Display type: select the type of "Add to Cart" button you want to display on the front office. Our module supports 2 types of button:

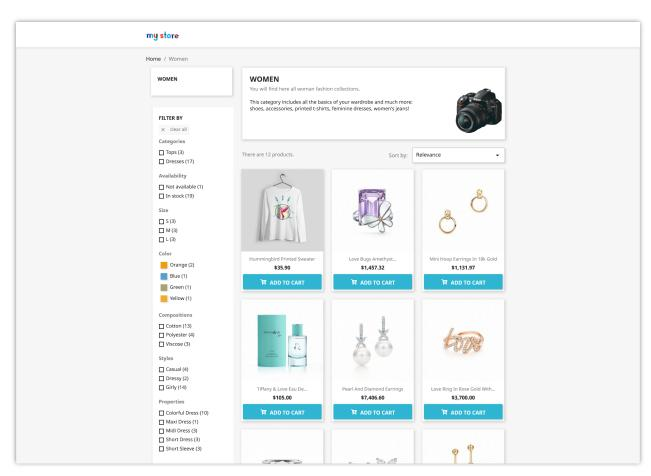
 Icon only: select 1 among 5 icon styles then set up position, background border, background color, icon color, etc. for the "Add to Cart" icon.





Button: set up label, position, background color, border color, text color, border radius,
 etc. for your "Add to Cart" button.





Reset to default: reset all settings back to the default values.

"Add To Cart From List" module can display "Add to Cart" button or icon on the following pages:

- Homepage
- Product category pages
- Search results pages
- And any product listing pages such as New products, Best sales, Prices drop, etc.

IV. THANK YOU

Thank you again for downloading our product and going through this documentation. We hope this document is helpful and efficient in the installation and usage of **Add To Cart From List** module. If you do have any questions for which the answer is not available in this document, please feel free to contact us.